

# EPOXY ADHESIVE TO BE USED

TYPE III & III-M							
(HAND MIX) (MACHINE MIX)							
PAVEMENT TEMP.,°F	APPROX. SET TIME (HR) TYPE III & III-M						
(a) 115 (b) 95 (c) 77 (d) 60 (e) 50	(a) 1 (b) 2 (c) 4 (d) 8 (e) -						

## NOTES

- (1) ALL ROADWAY MARKERS SHALL MEET CURRENT MANUAL ON UNIFORM TRAFIC CONTROL DEVICE SPECS & SHALL BE APPROVED BY THE TOWN OF ADDISON PRIOR TO INSTALLATION.
- (2) A 1/16" CHALK LINE SHALL BE USED TO MARK LOCATION OF MARKERS TO BE PLACED ON PAVEMENT. ALL MARKERS SHALL BE IN LINE WITH NO VARIANCES OTHER THAN NECESSARY FOR PROPER ALIGNMENT OF TRAVEL LANES.
- (3) MARKERS SHALL NOT BE PLACED ON SAW JOINTS OF CONCRETE PAVEMENTS, BUT SHALL BE TWO (2) INCHES OFF OF THE SAW JOINT (AS APPROVED BY SIGNS & MARKINGS DIV.).
- (4) THE SURFACES ON WHICH MARKINGS ARE TO BE APPLIED SHALL BE CLEAN, DRY SURFACES & FREE OF LOOSE PARTICLES, DIRT, ACCUMULATIONS OF TAR & GREASE OR OTHER DELETERIOUS MATERIALS.
- (5) WHEN MARKINGS ARE TO BE PLACED ON PORTLAND CEMENT CONCRETE PAVEMENT LESS THAN 1 YEAR OLD, THE PAVEMENT SHALL BE CLEANED OF ALL RESIDUE & CURING COMPOUNDS PRIOR TO THE PLACEMENT OF THE MARKING MATERIAL.
- (6) YELLOW MARKERS PLACED SIDE BY SIDE TO FORM A DOUBLE LINE SHALL HAVE A 4" SPACE BETWEEN MARKERS
- (7) WHITE MARKERS PLACED SIDE BY SIDE TO FORM A DOUBLE LINE SHALL HAVE A 4" SPACE BETWEEN MARKERS
- (8) WHITE MARKERS PLACED SIDE BY SIDE TO FORM A WIDE LINE SHALL BE ADJACENT TO EACH OTHER

## ROADWAY MARKERS SPECIFICATIONS

COLOR OF MARKERS:

- A: YELLOW BODY-AMBER REFLECTOR Y: YELLOW BODY-NON REFLECTIVE
- C: WHITE BODY-CRYSTAL REFLECTOR W: WHITE BODY-NON REFLECTIVE
- R: RED BODY-RED REFLECTOR

### REFLECTIVE FACES:

I : ONE FACE REFLECTORIZED

II: BOTH FACES REFLECTORIZED

# SIZES & KINDS OF MARKERS:

4 ∎ 4" LANE MARKER

## EXAMPLES OF ROADWAY MARKERS:

TYPE II-CR-4 : 4" REFLECTORIZED LANE MARKER, ONE FACE REFLECTS CRYSTAL, ONE FACE REFLECTS RED LIGHT.

TYPE Y-4 : 4" NON-REFLECTIVE YELLOW lane marker

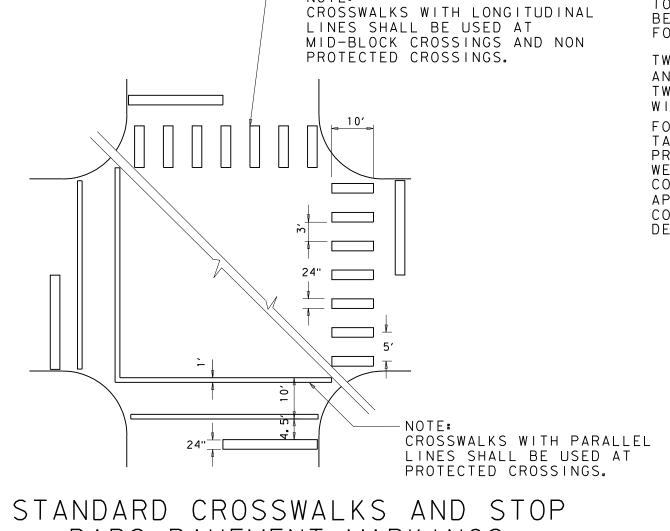
# ROADWAY MARKERS TO BE USED

#### LANE MARKERS:

TYPE Y-4

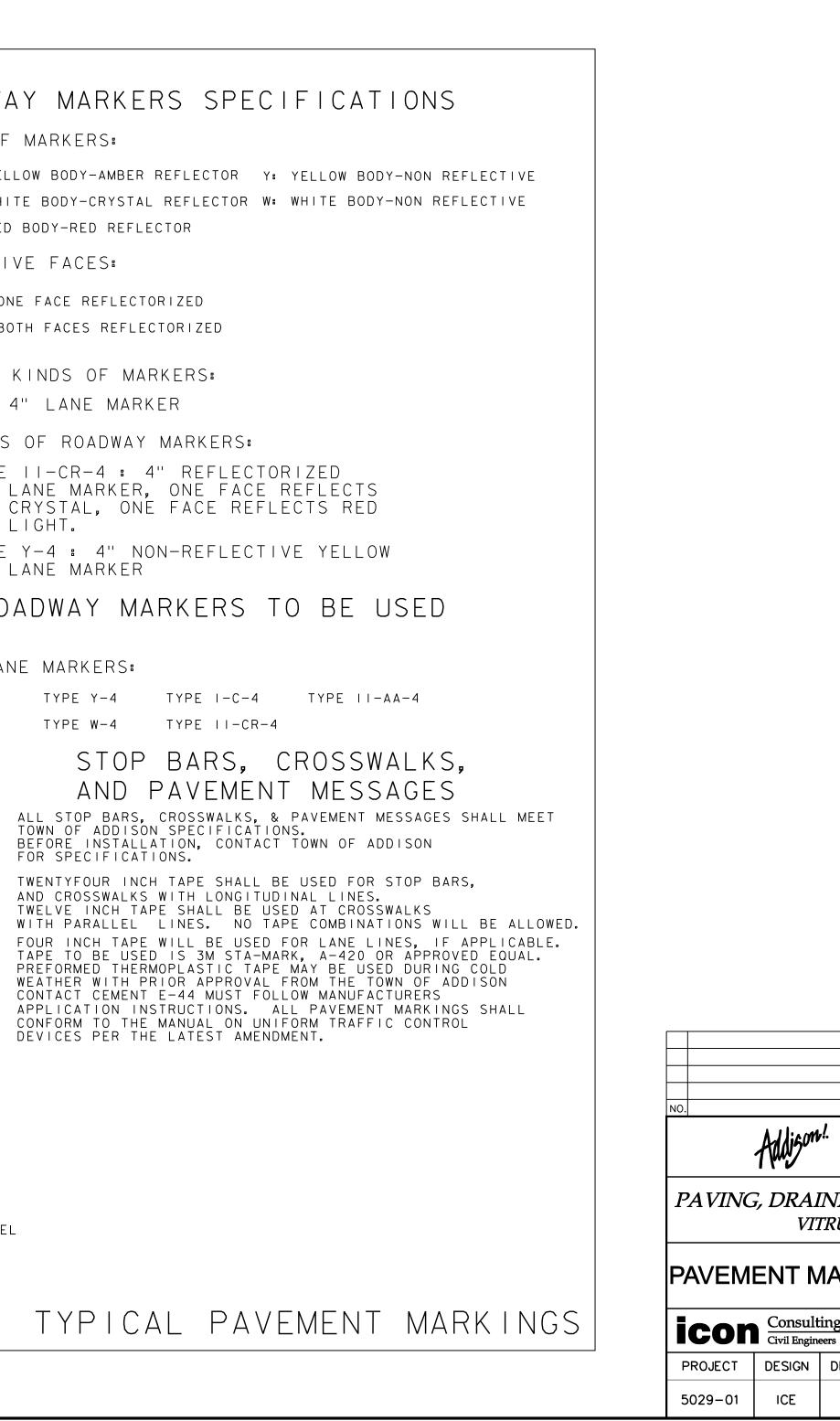
TYPE W-4 TYPE II-CR-4


TWENTYFOUR INCH TAPE SHALL BE USED FOR STOP BARS,



NOTE

BARS PAVEMENT MARKINGS





PAVING, DRAINAGE & UTILITY IMPROVEMENTS VITRUVIAN WAY EXTENSION

PAVEMENT MARKING & SIGNAGE DETAILS

REVISION

<b>ICON</b> Consulting Engineers, Inc. Civil Engineers - Designers - Planners			250 W. Southlake Blvd., Suite 117 Southlake, Tx 76092 (817) 552-6210		
PROJECT	DESIGN	DRAWN	DATE	FILE	SHEET
5029-01	ICE	ICE	OCT 01 2010	PW# 2010-02	14